

An Island Community and its Emergency Management Challenges







- ► Population 79,000- Daily Tourism surges population to 150,000
 - ► 87% of the County landmass is on the mainland, but represents only six households
- ► 35,000 Households- 20,000+ additional Second Homes/
- ► Median Household income \$42,283

- ▶ US 1 is our only means of vehicle transportation
- ▶ 90% of potable water delivered by a pipeline from mainland to Key West
- Three hospitals One each in Upper, Middle, and Lower Keys
- ▶ Closest Trauma Center is in Miami
- ► Two Electrical Utilities
- Population is equally distributed between Upper, Middle, and Lower Keys
- ▶ No shelters!
- ▶ New Emergency Management Team arrived in 2016

CHALLENGES



number of hurricane strikes by counties/parishes/boroughs, 1900-2010



lote: When comparing values for counties/parishes/boroughs, differences in geographical size should be considered.

of major hurricane strikes by counties/parishes/boroughs, 1900-2010 came Experience Levels of Coastal County Populations from Texas to Maine. Jerry D. Jarrell, Paul J. Hebert, and Max Mayfield. August, 1992, with ν


HURRICANE REALITY

- Strikes from 1900-2010
- Strikes from 1900-2010





Bridge Failure Reality of the Florida Keys




TOP: RAILROAD WASHOUT 1935/
ISLAMORADA
BOTTOM: BRIDGE WASHOUT- 1960
HURRICANE DONNA- MARATHON



HURRICANE IRMA 2017







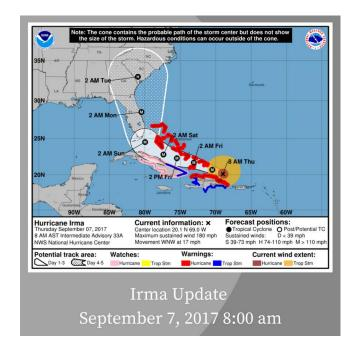




HARD DECISIONS

EVACUATION OF THE KEYS
WEDNESDAY SEPTEMBER 06 AT 0700 HRS
72 HOURS BEFORE STORM ARRIVAL





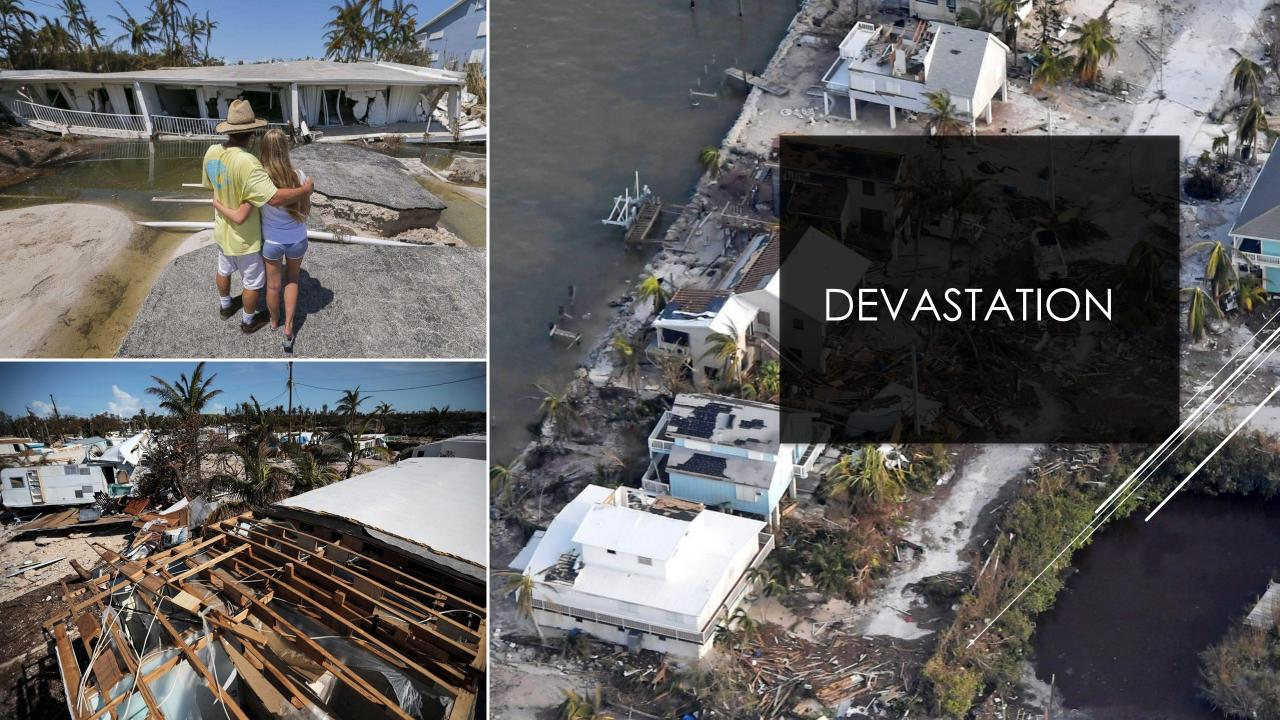
DECISION TO EVACUATE THE EOC SEPTEMBER 09, 2017



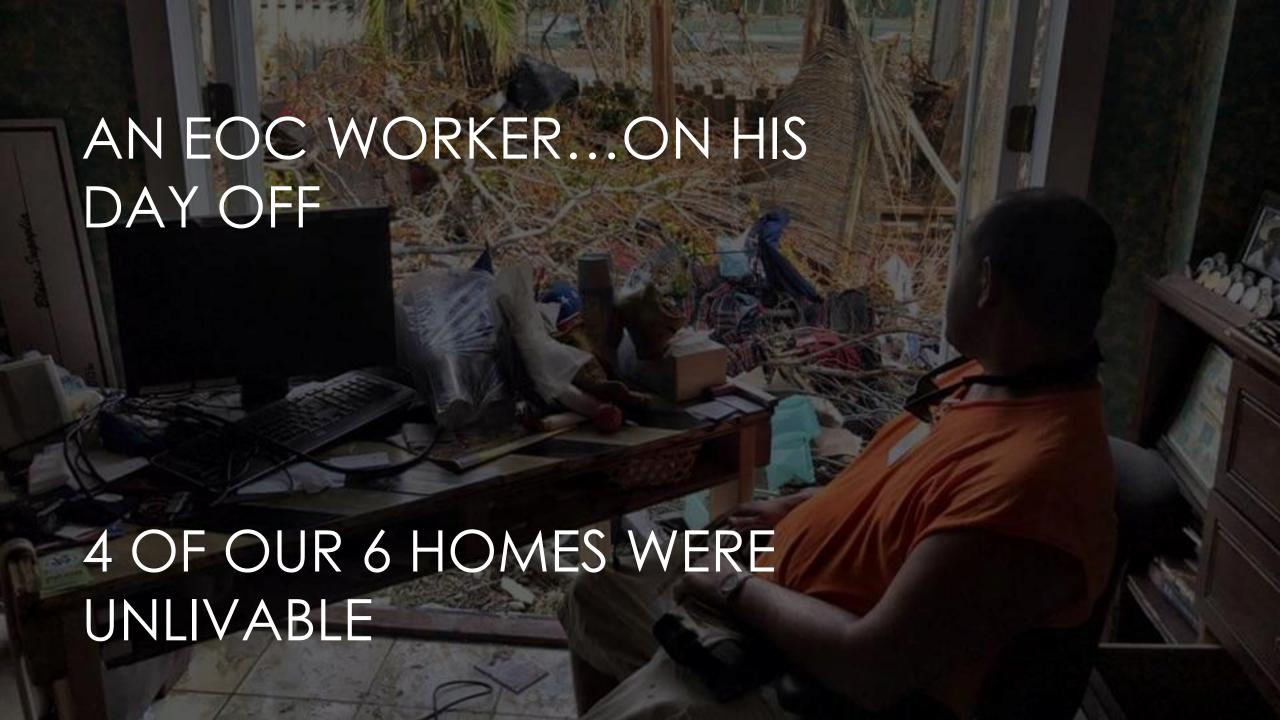
HURRICANE IRMA 2017 WIND ARRIVAL SATURDAY SEPTEMBER 10- NOOM EYE ARRIVAL SUNDAY SEPTEMBER 11- 0800 HRS





















FINAL THOUGHTS...

PLANNING

RELATIONSHIPS

OVERWHELMING RESPONSE

